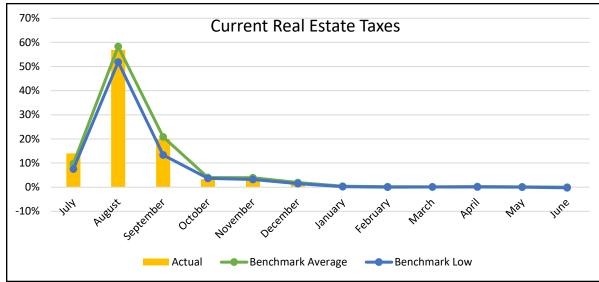
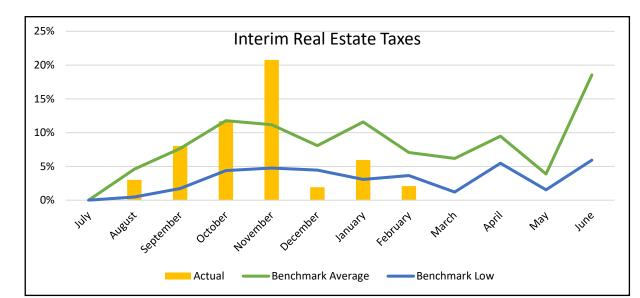
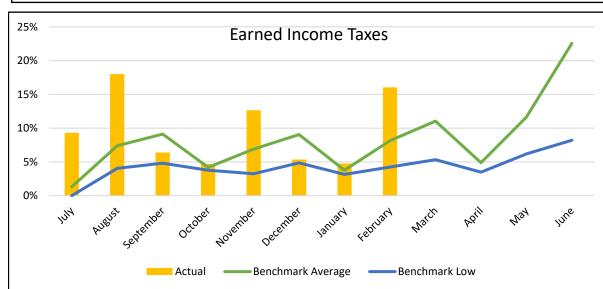
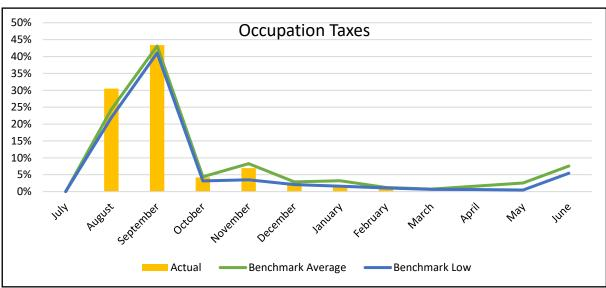
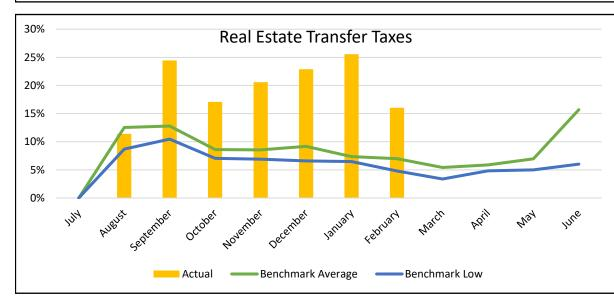
REVENUE COLLECTION TRENDS

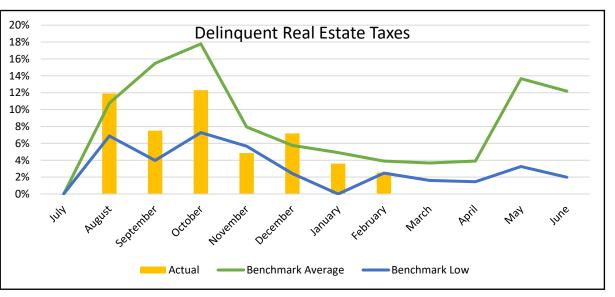


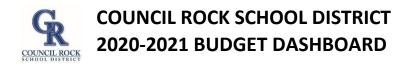






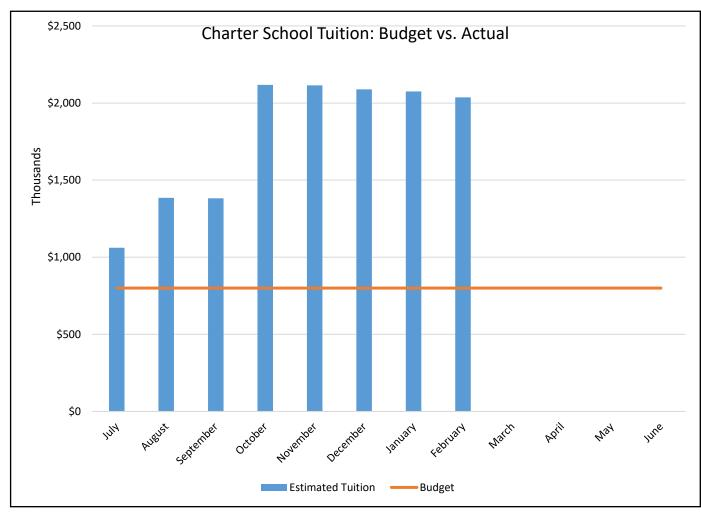


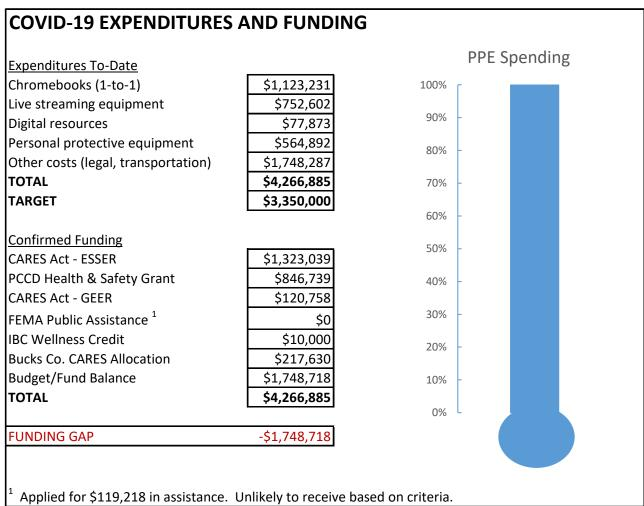




CHARTER SCHOOL TUITION

	Baseline												
	May 2020	July	August	September	October	November	December	January	February	March	April	May	June
Nonspecial Ed Count	60	54	69	69	112	114	114	116	115				
Special Ed Count	9	6	9	9	17	17	17	17	17				
TOTAL COUNT	69	60	78	78	129	131	131	133	132				
Change from Prior		-9	18	0	51	2	0	2	-1				
2020-2021 School Year		July	August	September	October	November	December	January	February	March	April	May	June
Estimated Tuition		\$1,062,060	\$1,385,093	\$1,382,646	\$2,118,287	\$2,114,755	\$2,088,599	\$2,075,150	\$2,037,010				
Budget		\$800,000	\$800,000	\$800,000	\$800,000	\$800,000	\$800,000	\$800,000	\$800,000	\$800,000	\$800,000	\$800,000	\$800,000
Over/(Under) Budget		\$262,060	\$585,093	\$582,646	\$1,318,287	\$1,314,755	\$1,288,599	\$1,275,150	\$1,237,010				







COUNCIL ROCK SCHOOL DISTRICT 2020-2021 BUDGET DASHBOARD

